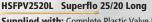
Product Details

Brass Arm



HSFPV2520 Superflo 25/20 Supplied with: Complete Plastic Valve Body,

15, 20 & 25mm Standard Adaptors, Brass Arm, 700mm Cord and Nuts



Supplied with: Complete Plastic Valve Body, 20 & 25mm Long Tail Adaptors, Brass Arm, 700mm Cord and Nuts

HSFPV2015L Superflo 20/15 Long

Supplied with: Complete Plastic Valve Body, 15 & 20mm Long Tail Adaptors, Brass Arm, 700mm Cord and Nuts

HSFPV2520S Superflo 25/20 Short Arm

Supplied with: Complete Plastic Valve Body, 15, 20 & 25mm Standard Adaptors and Short Brass Arm

HSFPV2520LS Superflo 25/20 Long/ Short Arm Supplied with: Complete Plastic Valve Body, 20 & 25mm Long Tail Adaptors and Short

HSFPV2015LS Superflo 20/15 Long/ Short Arm Supplied with: Complete Plastic Valve Body, 15 & 20mm Long Tail Adaptors and Short Brass Arm



HSFPV2520B Superflo Brass 25/20 Supplied with: Complete Brass Valve Body, 15, 20 & 25mm Standard Adaptors, Brass Arm, 700mm Cord and Nuts

HSFPV2520BL Superflo Brass 25/20 Long

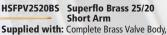
Supplied with: Complete Brass Valve Body, 20 & 25mm Long Tail Adaptors, Brass Arm, 700mm Cord and Nuts

HSFPV2015BL Superflo Brass 20/15 Long



-d- -d- -d-

Supplied with: Complete Brass Valve Body, 15 & 20mm Long Tail Adaptors, Brass Arm, 700mm Cord and Nuts



15, 20 & 25mm Standard Adaptors and Short Brass Arm

HSFPV2520BLS Superflo Brass 25/20 Long/Short Arm Supplied with: Complete Brass Valve Body,

20 & 25mm Long Tail Adaptors and Short Brass Arm

HSFPV2015BLS Superflo Brass 20/15 Long/Short Arm Supplied with: Complete Brass Valve Body, 15 & 20mm Long Tail Adaptors and Short Brass Arm

Frequently Asked Questions

Q My troughs have both 20mm & 25mm threaded inlets, does your Hansen Super-Flo Valve come in both sizes?

A Yes, each Hansen Super-Flo Valve comes with the required components to install in 20mm or 25mm threaded inlets. This of course means you only have to buy one valve for all sized inlets. Also available in 15 & 32mm short and long thread adaptors.

Q Will the higher flow cost me more to run my pump?

A No, because the Hansen Super-Flo Valve is more efficient than what you are used to. The reduced operating pressure required will equate to higher flows at lower pressures at your pump which in turn will reduce pumping time and cost.

• At present I get valve bounce in my troughs, will your valve stop this?

A Yes, valve bounce is created from high flows at high pressures, because our Hansen Super-Flo Valve delivers higher flows than other valves it will effectively reduce line pressure which in return will reduce the incidences of this problem also reducing water hammer. Furthermore the Super-Flo Valve allows you to fit a diffuser pipe.

Q I have problems with having to forever clean my valves as my water supply can get dirty at times, how will the Hansen Super-Flo Valve handle these conditions?

A We have designed the Hansen Super-Flo Valve to work in either clean or dirty water situations.

Q What pressure can I run my Hansen Super-Flo Valve at?

- A The Hansen Super-Flo Valve will operate from 0 bar to 12 bar.
- O The valves I have at present have a tendency to jam open or closed costing me time and either a bog around my trough or no available water for my stock, will your valve stop this problem?
- A Yes, the Hansen Super-Flo Valve has a new patent pending "Slipper Fit Piston" design seal assembly to minimise this problem.

HANSEN PRODUCTS (NZ) LIMITED PO Box 809 • Whangarei • New Zealand



P: +64 9 430 4140 F: +64 9 430 4141 E: info@hansenproducts.com W: www.hansenproducts.com



Available From:



www.hansenproducts.com

Best Installed Value

Hansen Products *HiFlo* Valves are Strong, Lightweight and Compact and have been designed and manufactured to deliver high volumes of water quickly with smooth, unrestricted, full flow control.

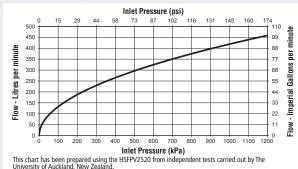
The Hansen *Super-Flb* valve began its development using customer feedback as a springboard for what they felt were the main problematic issues with other piston & sleeve valves on the market. The resulting brief was a valve that does not "stick" open or closed, is more "user friendly" and can deliver high volumes of Clean/Dirty fluids at High/Low pressures. The *Super-Flb* valve's rapid rise in popularity & uptake since its release in 2011 is living proof those goals have been achieved, with a proven reliable, super low maintenance valve that leaves users freed up to focus on other more important aspects of their daily work activities.

With over 60 years' experience in manufacturing, Hansen Products knows the importance of fluid delivery, flow and pressure within a pipe system. This has seen Hansen Products build a reputation for providing high performance, easy to use, innovative, simple products that provide our customers with "Best Installed Value".

All Hansen products carry our Limited Lifetime Warranty*
*For more information on our warranty, please visit www.hansenproducts.com/legal.htm

Technical Specifications


Hansen Super-Flo Valve Flow Chart



For further technical information including chemical & temperature specifications, please visit our website: **www.hansenproducts.com**



Reliable High Performance Trough Valve



The Super-Flo Valves are protected by intellectual property rights owned by the Hansen group of companies in New Zealand, Australia and other countries, including New Zealand patent 585246 and registered design 413594 and Australian patent application 2011202147 and registered design 334419. SUPER-FLO is a trademark of the Hansen group of companies.